

### Bird Study

Publication details, including instructions for authors and subscription information: <u>http://www.tandfonline.com/loi/tbis20</u>

# Avian communities in Spartina maritima restored and non-restored salt marshes

Guillermo Curado<sup>a</sup>, Enrique Figueroa<sup>a</sup>, Marta I. Sánchez<sup>b</sup> & JESÚS M. Castillo<sup>a</sup>

<sup>a</sup> Departamento de Biología Vegetal y Ecología. Universidad de Sevilla, Ap. 1095, 41080, Sevilla, Spain

<sup>b</sup> Department of Wetland Ecology, Estación Biológica de Doñana, CSIC, C/ Américo Vespucio s/n, E-41092, Sevilla, Spain Version of record first published: 19 Apr 2013.

To cite this article: Guillermo Curado, Enrique Figueroa, Marta I. Sánchez & JESÚS M. Castillo (2013): Avian communities in Spartina maritima restored and non-restored salt marshes, Bird Study, DOI:10.1080/00063657.2013.790875

To link to this article: <u>http://dx.doi.org/10.1080/00063657.2013.790875</u>

### PLEASE SCROLL DOWN FOR ARTICLE

Full terms and conditions of use: http://www.tandfonline.com/page/terms-and-conditions

This article may be used for research, teaching, and private study purposes. Any substantial or systematic reproduction, redistribution, reselling, loan, sub-licensing, systematic supply, or distribution in any form to anyone is expressly forbidden.

The publisher does not give any warranty express or implied or make any representation that the contents will be complete or accurate or up to date. The accuracy of any instructions, formulae, and drug doses should be independently verified with primary sources. The publisher shall not be liable for any loss, actions, claims, proceedings, demand, or costs or damages whatsoever or howsoever caused arising directly or indirectly in connection with or arising out of the use of this material.



## Avian communities in *Spartina maritima* restored and non-restored salt marshes

GUILLERMO CURADO<sup>1</sup>, ENRIQUE FIGUEROA<sup>1</sup>, MARTA I. SÁNCHEZ<sup>2</sup> and JESÚS M. CASTILLO<sup>1\*</sup> <sup>1</sup>Departamento de Biología Vegetal y Ecología. Universidad de Sevilla, Ap. 1095, 41080 Sevilla, Spain and <sup>2</sup>Department of Wetland Ecology, Estación Biológica de Doñana, CSIC, C/ Américo Vespucio s/n, E-41092 Sevilla, Spain

**Capsule** Salt marsh restoration with the native halophytes *Spartina maritima* and *Zostera noltii* can lead to significant improvement in habitat, increasing bird diversity over a 2-year period.

**Aims** To assess the evolution of the avian communities in *S. maritima* restored salt marshes 2 years after planting, in comparison with adjacent non-restored marshes in the Odiel Marshes (southwest Iberian Peninsula).

**Methods** Bird censuses were conducted from October 2008 to September 2009 in rectangular plots in three locations in both restored and non-restored marshes during high tides and low tides.

**Results** A total of 44 bird species, including 20 shorebird species, were recorded. Most species belonged to Charadriidae, Scolopacidae, Laridae and Sterninae. Eight threatened bird species were recorded in restored marshes. Ecological diversity of the avian communities varied between 1.13 and 1.77. Restored marshes showed higher ecological diversity and evenness and lower Simpson dominance index than non-restored marshes.

**Conclusion** Salt marsh restoration with the native halophytes S. *maritima* and Z. *noltii* can lead to significant short-term (over 2 years) improvements in bird diversity.

Salt marsh habitats are recognized for their importance for many bird species, both migratory and resident, as habitats for feeding, resting and breeding (Howe 1987, Ferns 1992, Hughes 2004, Laegdsaard 2006). For example, many shorebird species, with extremely high energy requirements and very high feeding rates (Nagy 2001), feed on invertebrates living in sediments that, in turn, feed on detritus produced by marsh vegetation (Chung 1993, Rowcliffe *et al.* 1995, Brown & Atkinson 1996). Other birds nest only on certain salt marsh plants (Post & Greenlaw 1994).

Destruction and alteration of habitat is the greatest threat for marsh birds (e.g. Howe *et al.* 1989, Yalden 1992, Goss-Custard *et al.* 1995, Weber *et al.* 1999, Figuerola & Amat 2003, Rosa *et al.* 2003). Alteration of habitats can arise through introduced plant species. For example, Gan *et al.* (2009) described how exotic *Spartina* can have negative impacts on local bird communities. Odiel Marshes, the study area considered here, has been invaded by dense-flowered cordgrass *Spartina densiflora* Brong. to a high degree (Nieva *et al.* 2001).

The creation and restoration of salt marsh habitats are critical for maintaining bird biodiversity in the face of salt marsh degradation and destruction (e.g. Zedler 1993). Ecological restoration that increases habitat heterogeneity has been linked to diversity and abundance of salt marsh birds (Greenlaw 1983, Craig & Beal 1992, Reinert & Mello 1995). Restored salt marshes provide new habitats for obligate species, which breed and forage only in salt and brackish marshes, and facultative species, which breed or forage in other habitats as well (Lewis & Casagrande 1997).

Monitoring is essential to assess the success of salt marsh restoration projects. To this end, changes in the avian community should be taken into account to assess the evolution of restored marshes. The complexity of the marsh bird community can be a measure of the success of the project (Lewis & Casagrande 1997) because shorebirds are a good indicator of environmental health (Beintema 1983). This is because salt marsh birds require numerous elements for their survival and operate at higher

<sup>\*</sup>Correspondence author. Email: manucas@us.es

trophic levels (Burnett *et al.* 2005; Rodewald & Brittingham 2007, Nur *et al.* 2008). In addition, birds are also valuable as ecosystem change indicators because they often respond to cumulative effects of environmental influences on the system (Sekercioglu 2006).

Although there are many studies monitoring the bird communities in wetlands when the tidal influences have been restored (e.g. Brawley et al. 1998, Warren et al. 2002, Konisky et al. 2006, Gallego-Fernández & García-Novo 2007, Raposa 2009), only a handful of studies analyse bird responses to Spartina plantations (Zedler 1993, Melvin & Webb 1998, Havens et al. 2002). In this study we assess the development of the avian community in restored low salt marshes. Small Cordgrass Spartina maritima (Curtis) Fernald and Dwarf Eelgrass Zostera noltii Hornem. plantations two years after planting (Castillo & Figueroa 2009) were compared to adjacent degraded and non-restored marshes invaded by S. densiflora in an area of international importance for migratory shorebirds (the Odiel Marshes, southwest Iberian Peninsula). We hypothesized that salt marsh restoration with native halophytes would increase bird community complexity (species richness, ecological diversity and density) in comparison with degraded salt marshes invaded by the South American neophyte S. densiflora.

#### METHODS

#### Study site

The study was carried out at Odiel Marshes in the joint estuary of the Odiel and Tinto rivers  $(37^{\circ}15'-37^{\circ}37'N, 6^{\circ}57'-6^{\circ}58'W;$  southwest Spain). These salt marshes are located on the South Atlantic coast of the Iberian Peninsula near the city of Huelva (Spain). They occupy some 1758 ha. The tidal range (mean spring) is 2.97 m (0.40–3.37 above Spanish Hydrographic Zero, SHZ). The sediment salinity at low marshes ranges between 7 and 36 milliSiemens cm<sup>-1</sup> (Curado *et al.* 2013).The climate is essentially Mediterranean, but modified with oceanic influences. Mean annual precipitation is 506 mm with a coefficient of variation of 31% (Rubio 1985).

Odiel Marshes are a site of international importance for migratory waders through the East Atlantic flyway (Garrido-Guil 1996, Sánchez *et al.* 2006). The high ecological values of Odiel Marshes has led them to be protected as a Ramsar site (Bernués 1998), as a UNESCO Biosphere Reserve, as a Natural Park (Paraje Natural) and as a Special Protection Area for Birds of the European Union (EU-SPA). Odiel Marshes is an obligatory stopping place for thousands of shorebirds migrating through the East Atlantic flyway for resting and refuelling (Sánchez *et al.* 2006). Fishing and shell-fishing occurs on these salt marshes. Odiel Marshes are polluted with metals coming from industrial activities in the estuary and long-term mining activities carried out landward at the Iberian Pyrite Belt (Curado *et al.* 2010). Furthermore, S. *densiflora*, which colonizes a wide range of habitats and competitively displaces native species, has been an invasive species in these marshes for over a century (Nieva *et al.* 2001).

Our study was carried out in low marsh areas and adjacent bare intertidal mudflats at two sites described in Curado et al. (2013). (1) Restored salt marshes planted from November 2006 to January 2007 with S. maritima (relative cover about 50%), the perennial glasswort Sarcocornia perennis (Miller) Scott subspecies perennis and Z. noltii (isolated individuals). Sea purslane Atriplex portulacoides L., Suaeda maritima (L.) Dumort. and isolated clumps of the invasive S. densiflora have also colonized these marshes. Restored marshes were located next to Huelva's Chemical Pole, one of the biggest industrial concentrations in Spain, extending over more than 1500 ha (Castillo & Figueroa 2009). (2) Adjacent non-restored salt marshes invaded by S. densiflora Brongn. (relative cover about 20%) with high erosion rates (Castillo et al. 2000), which were similar to the restored marshes prior to their restoration (Fig. 1). By necessity, restored marshes were compared with degraded marshes because no preserved marshes of S. maritima remained at channel bank in the Odiel Marshes.

#### **Bird censuses**

Bird censuses were conducted in 2.3 ha rectangular plots during high tides (between the lower distribution limit of the *Spartina* spp. band (+ 1.5 m above SHZ) and the upper distribution limit of salt marshes (about + 3.4 m SHZ)) and 5.80 ha plots during low tides (between the average tide level during low tide sampling (+ 0.8 m SHZ) and the upper distribution limit of salt marshes). These areas were defined to include every type of habitat (drainage channels, bare patches, intertidal ponds, mudflats, *Spartina* prairie and Chenopodiaceae community) that emerged at low and high tide. Three sampling points were established along 3 km of the

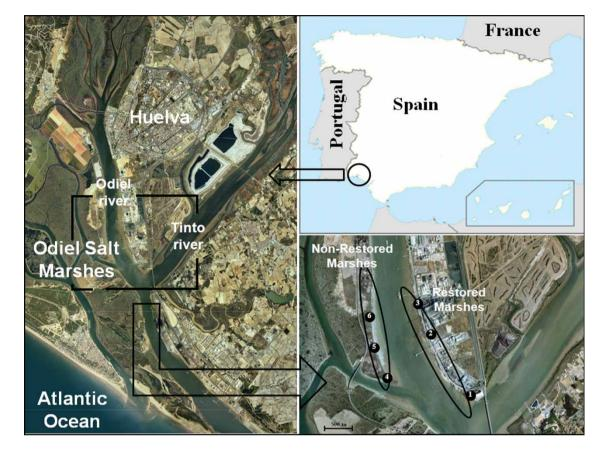


Figure 1. Location of Odiel Marshes on the Iberian Peninsula and position of sampling points for bird censuses in Odiel Marshes (1–3, restored marshes; 4–6, non-restored marshes).

shoreline in the restored marshes and non-restored marshes.

Censuses were carried out on clear mornings between 7:00 and 11:00 a.m. when low or high tide occurred between 9:00 and 10:00 a.m., during rising tides close to high tide level and ebbing tides close to low tide level (Dias et al. 2006). Observations were always made for 20 min at each sampling point using 8× binoculars and a 20-60× spotting scope, from a distance greater than 50 m to minimize disturbances. An initial scan covering all the sampling area was carried out slowly at the beginning of the 20-min period and then birds entering the area were counted. Censuses were performed weekly from October 2008 to September 2009 for each sampling point. Each sampling point was visited 3-5 times per season (autumn (October–November 2008), winter (December 2008–February 2009), spring (March–May 2009) and summer (June-August 2009)), at both low and high tides (e.g. see Havens et al. 1995, Neckles et al. 2002 for similar methodologies). Thus, every marsh area (restored and non-restored) was visited between 9 and 15 times every season both at low and high tide. Every marsh area was sampled during each sampling day, except during summer when just three points were visited on each day due to high temperatures that reduced bird activities. Every day the sampling was started in a different marsh to reduce effects related to daily changes in bird distribution. All observed bird species and the number of individuals of each species were recorded.

#### Data process and statistical analysis

Ecological diversity was calculated using the Shannon–Weaver index (H'), based on the inventoried data and abundance of each species (Shannon & Weaver 1949), which is sensitive to changes in rare taxa (Magurran 1988, Krebs 1994). Evenness (J), Maximum Ecological Diversity ( $H_{max}$ ) and Simpson dominance index (D) of the bird communities were also calculated (Simpson 1949).

Rank/abundance diagrams were used as a method of representing the distribution of individuals amongst species within the community (see Whittaker 1975). Such graphs display community composition and allow a degree of biological interpretation not possible with single number diversity and equitability measures. They can illustrate differences in numerical dominance and in the presence of rare species between marshes and tidal levels through the year (Thrush 1986).

Similarity in species composition between marshes was investigated by calculating the Sørensen similarity index (Jongman *et al.* 1995). This index measures similarity of species between two communities but does not take abundances into account:  $S \phi r = 2C / A + B$ , where C is the number of species shared by the two considered marsh areas, and A and B are the species richness of the two considered marsh areas. Values of  $S \phi r$  vary between 0 and 1; 0 indicates that the two marshes have no common species and 1 that the two marshes have the same species composition. Similarity percentages (SIMPER) analysis, based on the similarity matrix obtained from the Bray–Curtis index, was used

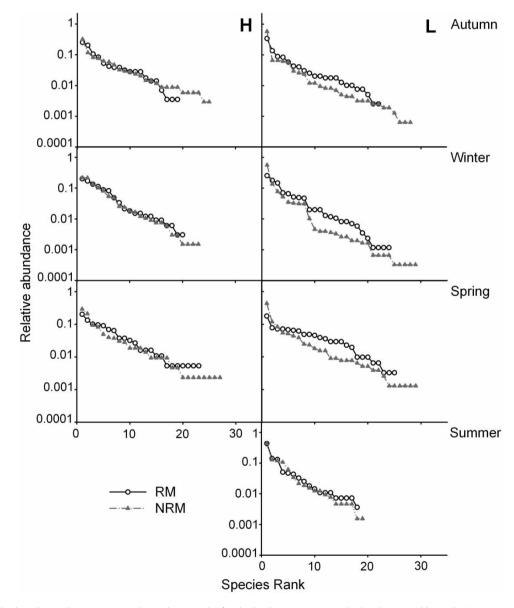


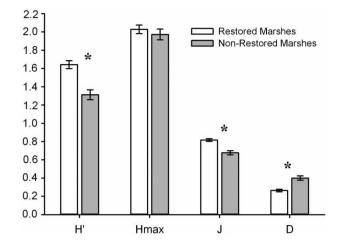
Figure 2. Rank-abundance diagrams (semi-logarithmic scale) for the bird communities at high tide (H) and low tide (L) in autumn, winter, spring and summer in restored and non-restored Spartina maritima marshes in the Odiel Marshes (southwest Iberian Peninsula). For each curve, a steep slope indicates low ecological diversity and high dominance, and a long tail indicates the presence of many rare species.

Bird species density (number of birds ha<sup>-1</sup>) for every sampling point was determined as the mean of densities recorded on every sampling day (n = 3-5) for the most abundant species and genus (Arenaria interpres, Pluvialis squatarola, Calidris spp., Charadrius spp., Larus spp., Limosa spp., Numenius spp. and Tringa spp.).

Statistical analyses were carried out with SPSS release 18.0 (SPSS Inc., Chicago, IL, USA). Data were tested for normality using a Kolmogorov-Smirnov test, and for homogeneity of variance with a Levene's test. Diversity indexes were compared using marsh area (restored and non-restored marshes), tidal level (low and high tide) and season (autumn, winter, spring and summer) as fixed factors. We used the Akaike Information Criterion (AIC) to define the best model for each measure of ecological diversity using R 2.15.2 (R Foundation for Statistical software Computing). We chose AIC for model selection because it provides an objective method for selecting the most parsimonious model that still provides an adequate fit to the data (Akaike 1973). The model with the lowest AIC value was considered the bestfitting model. We compared models by calculating the difference in support ( $\Delta_i$  (AIC) = [AIC<sub>i</sub> – min (AIC)]). We did not consider models that differed from the top models within 2  $\Delta_i$  (AIC) units of the best model to be supported (Burnham & Anderson 2002). Akaike weights ( $w_i$  AIC) were calculated for each model to examine the relative likelihood of the model given the data. These resulting weights sum to one across all models and are interpreted as probabilities where a model with an Akaike weight approaching one is strongly supported by the data (Johnson & Omland 2004). Annual densities were compared using t-test or U-test.

#### RESULTS

A total of 44 bird species, including 20 shorebird species, were recorded in the two marsh areas (36 spp. in restored and 40 spp. in non-restored marshes). In general, the total number of bird species recorded in non-restored marshes during the year was higher than in restored marshes due to the presence of rare species. The main differences were primarily recorded during low tides, when the slope of the rank-abundance curve was less marked for restored than for non-restored



**Figure 3.** Mean annual ecological diversity (H'), maximum diversity (H<sub>max</sub>), evenness (J) and dominance (D) for the bird communities in restored and non-restored *Spartina maritima* marshes in the Odiel Marshes (southwest Iberian Peninsula). \*Significant differences between marshes for each diversity metric.

marshes, denoting a higher evenness for restored marshes (Fig. 2).

The number of shorebird species was relatively similar between marsh areas, varying between 1 and 2 species between restored and non-restored marshes for every season and tidal level. Most species belonged to Charadriidae, Scolopacidae, Laridae and Sterninae. Four species were recorded only in restored marshes (Alcedo atthis, Anthus pratensis, Phylloscopus collybita and Tringa ochropus), and eight species appeared very rarely and only in non-restored marshes (Acrocephalus scirpaceus, Buteo buteo, Circus pygargus, Himantopus

**Table 1.** Best models determined using Akaike Information Criterion (AIC). Index: H', Ecological Diversity;  $H_{max}$ , Maximum Diversity; J, Evenness; D, Dominance. Model parameters: marsh (restored or non-restored marshes), tide state (high or low tide) and season (autumn, winter, spring or summer); K<sub>i</sub>, number of parameters for model i; AIC<sub>i</sub>, Akaike's Information Criterion;  $\Delta_i$  (AIC), [AIC<sub>i</sub> – min (AIC)]; w<sub>i</sub> (AIC), the Akaike weight.

Index	Models	K <sub>i</sub>	AIC <sub>i</sub>	Δ <sub>i</sub> (AIC)	w <sub>i</sub> (AIC)
H′	marsh $ imes$ season	2	194.5	0.0	0.9
$H_{max}$	marsh $\times$ tide state $\times$ season	3	197.7	0.0	1.0
J	marsh $\times$ tide state	2	-116.2	0.0	0.8
D	Marsh marsh × tide state marsh × season	1 2 2	-107.5 -106.8 -105.8	0.0 0.8 1.7	0.5 0.6 0.9

Species	A. A	Abun.	A. Diss.	Diss : SD	Cont. Diss. (%)	Ac. Diss (%		
	Dissimilarity between areas							
	RM	NRM	Average dissimilarity (29.9 %)					
Calidris alpina	2.4	5.7	2.7	4.7	8.8	8.8		
Podiceps nigricollis	0.0	2.0	1.6	5.2	5.3	14.1		
Pluvialis squatarola	1.9	3.5	1.3	2.5	4.4	18.5		
Limosa lapponica	1.0	2.4	1.3	1.2	4.3	22.8		
Calidris canutus	0.0	1.5	1.2	4.5	3.9	26.7		
Pandion haliaetus	0.0	1.4	1.1	10.1	3.6	30.3		
Limosa limosa	2.4	3.6	1.0	1.6	3.5	33.7		
Sterna albifrons	0.9	2.2	1.0	1.8	3.4	37.2		
Circus aeruginosus	0.3	1.5	1.0	2.2	3.1	40.3		
Hydroprogne caspia	0.3	1.4	0.9	1.9	2.9	43.2		
Tringa nebularia	2.1	1.2	0.9	1.5	2.9	46.1		
Vanellus vanellus	0.0	1.1	0.9	1.3	2.9	49.0		
Larus ridibundus	3.3	3.2	0.9	2.6	2.8	51.8		
Arenaria interpres	3.0	2.0	0.8	1.2	2.8	54.7		

**Table 2.** Variation in the average abundance (A. Abun.), average dissimilarity (A. Diss.), the ratio of dissimilarity: standard deviation (Diss : SD; a measure of variation in the contribution to dissimilarity), contribution to dissimilarity (Cont. Diss.) (%) and contribution to accumulated dissimilarity (Ac. Diss) (%) of the most relevant bird taxa in restored marshes (RM) and non-restored marshes (NRM) in Odiel Marshes (southwest Iberian Peninsula). Taxa are listed in decreasing order according to their contribution to the average dissimilarity between marshes.

himantopus, Larus audouinii, Larus genei, Recurvirostra avosetta and Vanellus vanellus). Fifteen threatened bird species were recorded at restored and non-restored marshes. Eight of them, Osprey Pandion haliaetus, Common Kingfisher Alcedo atthis, European Shag Phalacrocorax aristotelis, Kentish Plover Charadrius alexandrinus, Western Marsh-harrier Circus aeruginosus, Eurasian Curlew Numenius arquata, Black-tailed Godwit Limosa limosa and Eurasian Spoonbill Platalea leucorodia, fed in restored marshes (G. Curado, pers. obs.).

Ecological diversity and evenness were higher and dominance was lower at restored than at non-restored marshes. Maximum ecological diversity was similar for both marsh areas (Figs 2 & 3). Based on AIC, the models with greatest support were those that included the marsh type (Table 1). This parameter was the only one statistically significant in every model except for those predicting maximum ecological diversity. We did not find any significant interactions between parameters (P > 0.05).

Marsh areas showed a Sørensen similarity index of 0.84. *Calidris alpina*, *Podiceps nigricollis*, *Pluvialis squatarola* and *Limosa lapponica* were the species contributing mainly to the dissimilarity between restored and non-restored marshes (SIMPER analysis, average dissimilarity = 29.9%) (Tables 2 and 3). Restored marshes showed 81% similarity, with *Larus ridibundus*, *Charadrius hiaticula* and *Arenaria interpres* 

**Table 3.** Mean annual shorebird and gull density (ind.  $ha^{-1}$ ) of more abundant species and genera in *Spartina maritima* restored and non-restored marshes (n = 21).

	Annual average densities (ind. ha <sup>-1</sup> )			
Species	Restored	Non-restored		
Arenaria interpres***	$1.0 \pm 0.2$	$0.2 \pm 0.1$		
Calidris spp.**	$1.0 \pm 0.4$	$7.6 \pm 2.2$		
Charadius spp.	$1.6 \pm 0.4$	$1.0 \pm 0.2$		
Larus spp.	$2.2 \pm 0.6$	$2.8 \pm 1.1$		
Limosa spp.*	$0.3 \pm 0.1$	$2.8 \pm 1.0$		
Numenius spp.	$0.6 \pm 0.1$	$0.6 \pm 0.1$		
Pluvialis squatarola***	$0.2 \pm 0.0$	$1.6 \pm 0.4$		
Tringa spp.	$0.9\pm0.2$	$2.1\pm0.6$		

*t*-test or *U*-test: \* *P* < 0.05; \*\* *P* < 0.01; \*\*\* *P* < 0.001.

representing about 20% of this similarity. Non-restored marshes showed 79% similarity, with *Calidris alpina*, *Limosa limosa* and *Pluvialis squatarola* contributing about 21%.

Arenaria interpres occurred in higher densities in restored than in non-restored marshes (Mann–Whitney U-test, U = 83.0, P < 0.001), while *P. squatarola*, *Calidris* spp. and *Limosa* spp. showed the opposite pattern (Mann–Whitney U-test: *P. squatarola*, U = 74.5, P < 0.001; *Calidris* spp., U = 113.0, P < 0.01; *Limosa* spp., U = 136.0, P < 0.05). The density of the other analysed groups was similar between restored and non-restored marshes (Table 3).

#### DISCUSSION

In agreement with our hypothesis, marshes restored with S. *maritima* and Z. *noltii* showed higher ecological diversity than non-restored marshes only 2 years after planting. This rapid response by birds may be related to the rapid growth of S. *maritima* and Z. *noltii* transplants. The lineal expansion of S. *maritima* rhizomes on bare sediments has been calculated to be  $1.1 \pm 0.0$  cm month<sup>-1</sup> in the restored area (Castillo & Figueroa 2009), and the spread of Z. *noltii* by seeds and rhizomes was very active (G. Curado, pers. obs.).

The availability of food seems to be the main environmental factor in determining the suitability of a particular habitat for marsh bird species (Weller 1994, Desholm 2000, Ma et al. 2007). S. maritima and Z. noltii act as marsh-structuring halophytes (Castellanos et al. 1994, Figueroa et al. 2003, Bouma et al. 2009), increasing habitat diversity, providing organic matter and stabilizing sediments (Salgueiro & Caçador 2007, Widdows et al. 2008). Thus, plantations would increase environmental heterogeneity in restored marshes, increasing the diversity of birds' foraging habitats (Weller & Spatcher 1965) because microhabitats are home for different invertebrates and fish species in low marshes (Nienhuis & Groenendijk 1986, Cardoso et al. 2007, MacKenzie & Dionne 2008, Parker et al. 2008). In addition, some birds such as geese feed directly on leaves and rhizomes of Spartina (Chung 1993) and of Zostera (Inger et al. 2006, Moore & Black 2006). However, because most shorebirds feed in intertidal mudflats without vegetation where invertebrates are more abundant (Davis & Moss 1984, Rosa et al. 2003). we must also consider that the secondary production of non-vegetated areas depends on adjacent vegetated marshes as a source of detritus for saprovore invertebrates (Valiela *et al.* 2000). In support of this, we recorded that restored marshes maintain higher diversity, densities and biomass of benthic macroinvertebrates compared to nonrestored marshes (unpublished data). In addition, some macroinvertebrate groups are mainly associated with vegetated areas (Arocena 2007). On the other hand, Ruddy Turnstone showed high densities in restored marshes, which may be related to large numbers of shell fragments that increase the environmental heterogeneity (Whitfield 1990).

Our results met expectations that marsh birds colonise restored ecosystems quickly (Hemesath & Dinsmore 1993, Brawley *et al.* 1998, Passell 2000, Gallego-Fernández & García-Novo 2007, Raposa 2009). Avian community diversity metrics described in this study 2 years after restoration (about 1.63) were higher than those found in other restored salt marshes planted with *S. alterniflora* and other halophytes in the USA between 3 and 15 years after restoration (ecological diversity between 0.26 and 0.92; Melvin & Webb 1998, Armitage *et al.* 2007), and lower than those recorded in North American *S. alterniflora* mature restored marshes (12 years after restoration; ecological diversity between 1.83 and 2.12; Havens *et al.* 2002). Although both study locations showed high similarity in their communities (0.84 according with Sørensen similarity index), differences in ecological diversity were recorded. These differences between restored and non-restored marshes seemed to be related to changes in the relative abundance of certain species.

Non-restored marshes, partially colonized by invasive S. densiflora and containing extensive tidal mudflats with low vegetation cover, offered a more homogeneous environment, specifically favouring a few dominant bird species which exploited available resources very efficiently, increasing dominance and decreasing ecological diversity and evenness in comparison with restored marshes. For example, Dunlin Calidris alpina, the most abundant migrant shorebird in the Atlantic East (Smith & Piersma 1989), prefers intertidal mudflats without vegetation for feeding (Goss-Custard & Moser 1988), and in our study was much more abundant in non-restored than in restored marshes. This shorebird species was the highest contributor to the dissimilarity between bird communities in restored and non-restored marshes. Previous work has linked low bird diversity and species richness with plant invasions in marshes (Benoit & Askins 1999, Gan et al. 2009) and it has been shown that the bird communities recovered after removal of invasive species (Patten & O'Casey 2007).

The absence of some occasional species recorded in non-restored marshes compared to restored marshes may be related to high exposure to human impacts such as noise and the presence of pedestrians and vehicles in restored marshes. Many of the rarest bird species are very sensitive to human disturbance, and the presence of urban areas and other infrastructure can adversely affect some marsh birds (De Boer 2002, Rosa *et al.* 2003, Armitage *et al.* 2007). In addition, the proximity of the non-restored marshes to different ecosystems such as terrestrial pasturelands or salt pans, none of which occurred close to restored marshes because that space was occupied by infrastructure, may influence the presence of rare species such as Eurasian Buzzard *Buteo buteo* and Montagu's Harrier *Circus pygargus* that hunt for prey on neighbouring pasturelands, Black-Winged Stilt *Himantopus himantopus* which is typical of salt pans, or Eurasian Reed Warbler *Acrocephalus scirpaceus* which is associated with patches of Common Reed *Phragmites australis* (Cav.) Trin. ex Steud.

Our study helps to clarify how salt marsh restoration using S. maritima and Z. noltii in European estuaries enhance the bird communities in the short-term. However, studies analysing the relationship between salt marsh restoration and parallel changes in the macroinvertebrates and shorebird communities are required in order to improve our understanding about the development and maturation of restored marshes.

#### ACKNOWLEDGEMENTS

We thank the Port Authority of Huelva for their sponsorship, the Directorate of the Odiel Salt Marshes Natural Park for collaboration, Proof-Reading-Service.com for the language editing, and all students and friends for helping in the field. We also thank the Spanish Ministry of Science and Innovation (Project CTM2008-04453).

#### REFERENCES

- Akaike, H. 1973. Information theory as an extension of the maximum likelihood principle. In Petrov, B.N. & Casaki (eds), Second International Symposium on Information Theory, 267–281. Akademiai Kiado, Budapest.
- Armitage, A.R., Jensen, S.M., Yoon, J.E. & Ambrose, R.F. 2007. Wintering shorebird assemblages and behavior in restored tidal wetlands in southern California. *Restor. Ecol.* 15: 139–148.
- Arocena, R. 2007. Effects of submerged aquatic vegetation on macrozoobenthos in a coastal lagoon of the southwestern Atlantic. *Int. Rev. Hydrobiol.* **92:** 33–47.
- Beintema, A.J. 1983. Meadow birds as indicators. Environ. Monit. Assess. 3: 391–398.
- Benoit, L.K. & Askins, R.A. 1999. Impact of the spread of *Phragmites* on the distribution of birds in Connecticut tidal marshes. *Wetlands* 19: 194–208.
- Bernués, M. (ed.). 1998. Humedales Españoles inscritos en la Lista del Convenio de Ramsar. Ministerio de Medio Ambiente, Organismo Autónomo de Parques Nacionales, Madrid.
- Bouma, T.J., Ortells, V. & Ysebaert, T. 2009. Comparing biodiversity effects among ecosystem engineers of contrasting strength: macrofauna diversity in Zostera noltii and Spartina anglica vegetations. Helgoland Mar. Res. 63: 19–25.
- Brawley, A.H., Warren, R.S. & Askins, R.A. 1998. Bird use of restoration and reference marshes within the Barn Island Wildlife Management Area, Stonington, Connecticut, USA. *Environ. Manage*. 22: 625–633.
- Brown, A.F. & Atkinson, PW. 1996. Habitat associations of coastal wintering passerines. Bird Study 43: 188–190.
- Burnett, R.D., Gardali, T. & Geupel, G.R. 2005. Using songbird monitoring to help guide and evaluate salmonid focused stream rehabilitations projects. *Gen. Tech. Rep.* PSW-GTR 191, USDA Forest Service, Pacific Southwest Research Station.

- Burnham, K.P. & Anderson, D.R. 2002. Model Selection and Multimodel Inference: A Practical Information-Theoretic Approach, 2nd ed. Springer Science, New York.
- Cardoso, P.G., Raffaelli, D. & Pardal, M.A. 2007. Seagrass beds and intertidal invertebrates: an experimental test of the role of habitat structure. Hydrobiologia 575: 221–230.
- Castellanos, E.M., Figueroa, M.E. & Davy, A.J. 1994. Nucleation and facilitation in saltmarsh succession: interactions between Spartina maritima and Arthrocnemum perenne. J. Ecol. 82: 239–248.
- Castillo, J.M. & Figueroa, E. 2009. Restoring salt marshes using small cordgrass, Spartina maritima. Restor. Ecol. 17: 324–326.
- Castillo, J.M., Luque, C.J., Castellanos, E.M. & Figueroa, M.E. 2000. Causes and consequences of salt-marsh erosion in an Atlantic estuary in SW Spain. J. Coast. Conserv. 6: 89–96.
- Chung, C.H. 1993. 30 years of ecological engineering with Spartina plantations in China. Ecol. Eng. 2: 261–289.
- Clarke, K.R. 1993. Non parametric multivariate analyses of changes in community structure. Aust. J. Ecol. 18: 117–143.
- Craig, R.J. & Beal, K.G. 1992. The influence of habitat variables on marsh bird communities of the Connecticut River Estuary. Wilson Bull. 104: 295–311.
- Curado, G., Rubio-Casal, A.E., Figueroa, M.E. & Castillo, J.M. 2010. Germination and establishment of the invasive cordgrass Spartina densiflora in acidic and metal polluted sediments of the Tinto River. Mar. Poll. Bull. 60: 1842–1848.
- Curado, G., Rubio-Casal, A.E., Figueroa, M.E. & Castillo, J.M. 2013. Plant zonation in restored, nonrestored, and preserved Spartina maritima salt marshes. J. Coast. Res. In press, DOI: 10.2112/JCOASTRES-D-12-00089.1.
- Davis, P. & Moss, D. 1984. Spartina and waders the Dyfi estuary. In Doody, J.P. (ed.), Spartina anglica in Great Britain: 37–40. Nature Conservancy Council, Huntingdon.
- **De Boer, W.F.** 2002. The shorebird community structure at an intertidal mudflat in southern Mozambique. Ardea **90:** 81–92.
- Desholm, M. 2000. The relationships between the numbers of staging Dunlins Calidris alpina and the abundance of their benthic prey: the effect of severe winters. Dansk Ornitologisk Forenings Tidsskrift 94: 19–28.
- Dias, M.P., Granadeiro, J.P., Martins, R.C. & Palmeirim, J.M. 2006. Estimating the use of tidal flats by waders: inaccuracies due to the response of birds to the tidal cycle. Bird Study 53: 32–38.
- Ferns, P.N. 1992. Bird Life of Coasts and Estuaries. Cambridge University Press, Cambridge.
- Figueroa, M.E., Castillo, J.M., Redondo, S., Luque, T., Castellanos, E.M., Nieva, F.J., Luque, C.J., Rubio-Casal, A.E. & Davy, A.J. 2003. Facilitated invasion by hybridization of Sarcocornia species in a salt-marsh succession. J. Ecol. 91: 616–626.
- Figuerola, J. & Amat, F. 2003. Atlas de las Aves Reproductoras de España. Ministerio de Medio Ambiente y Medio Rural y Marino, Madrid.
- Gallego-Fernández, J.B. & García-Novo, F. 2007. High-intensity versus low-intensity restoration alternatives of a tidal marsh in Guadalquivir estuary, SW Spain. Ecol. Eng. 30: 112–121.
- Gan, X.J., Cai, Y.T., Choi, C.Y., Ma, Z.J., Chen, J.K. & Li, B. 2009. Potential impacts of invasive Spartina alterniflora on spring bird communities at Chongming Dongtan, a Chinese wetland of international importance. Estuar. Coast. Shelf. Sci. 83: 211–218.
- **Garrido-Guil, H.** 1996. Aves de las marismas del Odiel y su entorno. Editorial Rueda, Madrid.
- Goss-Custard, J.D. & Moser, M.E. 1988. Rates of change in the numbers of dunlin (*Calidris alpina*) wintering in British estuaries in relation to the spread of Spartina anglica. J. Appl. Ecol. 25: 95–109.
- Goss-Custard, J.D., Caldow, R.W.G., Clarke, R.T., Durell, S.L.V.D., Urfi, J. & West, A.D. 1995. Consequences of habitat loss and

change to populations of wintering migratory birds: predicting the local and global effects from studies of individuals. *Ibis* **137** (Suppl): S56–S66.

- Greenlaw, J.S. 1983. Microgeographic distribution of breeding seaside sparrows on New York salt marshes. In Quay, T.L., Funderburg, J.B., Lee, D.S., Potter, E.F. & Robbins, C.S. (eds), The Seaside Sparrow, Its Biology and Management, 99–114. North Carolina Biological Survey, Raleigh, NC.
- Havens, J., Varnell, L.M. & Bradshaw, J.G. 1995. An assessment of ecological conditions in a constructed tidal marsh and two natural reference tidal marshes in coastal Virginia. *Ecol. Eng.* 4: 117–141.
- Havens, K.J., Varnell, L.M. & Watts, B.D. 2002. Maturation of a constructed tidal marsh relative to two natural reference tidal marshes over 12 years. *Ecol. Eng.* 18: 305–315.
- Hemesath, L.M. & Dinsmore, J.J. 1993. Factors affecting bird colonization of restored wetlands. *Prairie Naturalist* 25: 1–11.
- Howe, M.A. 1987. Wetlands and waterbird conservation. American Birds 41: 204–209.
- Howe, M.A., Geissler, P.H. & Harrington, B.A. 1989. Population trends of North American shorebirds based on the international shorebird survey. *Biol. Conserv.* **49:** 185–199.
- Hughes, R.G. 2004. Climate change and loss of saltmarshes: consequences for birds. *Ibis* 146: 21–28.
- Inger, R., Ruxton, G.D., Newton, J., Colhoun, K., Mackie, K., Robinson, J.A. & Bearhop, S. 2006. Using daily ration models and stable isotope analysis to predict biomass depletion by herbivores. J. Appl. Ecol. 43: 1022–1030.
- Johnson, J.B. & Omland, K.S. 2004. Model selection in ecology and evolution. Trends Ecol. Evol. 19: 101–108.
- Jongman, R.H.G., Terbraak, C.J.F. & Van Tongeren, O.F.R. 1995. Data Analysis in Community and Landscape Ecology. Cambridge University Press, Cambridge.
- Konisky, R.A., Burdick, D.M., Dionne, M. & Neckles, H.A. 2006. A regional assessment of salt marsh restoration and monitoring in the Gulf of Maine. Restor. Ecol. 14: 516–525.
- Krebs, C.J. 1994. Ecology: The Experimental Analysis of Distribution and Abundance, , 4th edn. Addison-Wesley Publishers, Inc, Menlo Park, CA.
- Laegdsgaard, P. 2006. Ecology, disturbance and restoration of coastal saltmarsh in Australia: a review. Wetl. Ecol. Manag. 14: 379–399.
- Lewis, C. & Casagrande, D.G. 1997. Using avian communities to evaluate salt marsh restoration. In Casagrande, D.G. (ed.), Restoration of an Urban Salt Marsh: An Interdisciplinary Approach, Bulletin: 100: 204–236. Yale School of Forestry and Environmental Studies.
- Ma, Z., Gan, X., Choi, C., Jing, K., Tang, S., Li, B. & Chen, J. 2007. Wintering bird communities in newly-formed wetland in the Yangtze River estuary. *Ecol. Res.* 22: 115–124.
- MacKenzie, R.A. & Dionne, M. 2008. Habitat heterogeneity: importance of salt marsh pools and high marsh surfaces to fish production in two Gulf of Maine salt marshes. *Mar. Ecol. Prog. Ser.* 368: 217–230.
- Magurran, A.E. 1988. Ecological Diversity and its Measurement. Princeton University Press, Princeton, NJ.
- Melvin, S.L. & Webb, J.W. 1998. Differences in the avian communities of natural and created Spartina alterniflora salt marshes. Wetlands 18: 59–69.
- Moore, J.E. & Black, J.M. 2006. Slave to the tides: spatiotemporal foraging dynamics of spring staging Black Brant. Condor 108: 661–667.
- Nagy, K.A. 2001. Food requirements of wild animals: predictive equations for freeliving mammals, reptiles, and birds. Nutrition Abstracts and Reviews, Series B 71: 1R–31R.

- Neckles, H.A., Dionne, M., Burdick, D.M., Roman, C.T., Buchsbaum, R. & Hurchins, E. 2002. A monitoring protocol to assess tidal restoration of salt marshes on local and regional scales. *Restor. Ecol.* **10**: 556–563.
- Nienhuis, P.H. & Groenendijk, A.M. 1986. Consumption of eelgrass (Zostera marina) by birds and invertebrates – an annual budget. Mar. Ecol. Prog. Ser. 29: 29–35.
- Nieva, F.J.J., Díaz-Espejo, A., Castellanos, E.M. & Figueroa, M.E. 2001. Field variability of invading populations of Spartina densiflora Brong. in different habitats of the Odiel Marshes (SW Spain). Estuar. Coast. Shelf Sci. 52: 515–527.
- Nur, N., Ballard, G. & Geupel, G.R. 2008. Regional analysis of riparian bird species response to vegetation and local habitat features. Wilson J. Ornithol. 120: 840–855.
- Parker, J.D., Montoya, J.P. & Hay, M.E. 2008. A specialist detritivore links Spartina alterniflora to salt marsh food webs. Mar. Ecol. Prog. Ser. 364: 87–95.
- Passell, H.D. 2000. Recovery of bird species in minimally restored Indonesian tin strip mines. Restor. Ecol. 8: 112–118.
- Patten, K. & O'Casey, C. 2007. Use of Willapa Bay, Washington, by shorebirds and waterfowl after Spartina control efforts. J. Field Ornithol. 78: 395–400.
- Post, W. & Greenlaw, J.S. 1994. Seaside Sparrow (Ammodramus maritimus). In Poole, A. & Gill, F. (eds), The Birds of North America, No. 127. The Academy of Natural Sciences, Philadelphia, and The American Ornithologists Union, Washington, DC.
- Raposa, K.B. 2009. early ecological responses to hydrologic restoration of a tidal pond and salt marsh complex in Narragansett Bay, Rhode Island. J. Coastal Res. 55: 180–192.
- Reinert, S.E. & Mello, M.J. 1995. Avian community structure and habitat use in a southern New England Estuary. Wetlands 15: 9–19.
- Rodewald, P.G. & Brittingham, M.C. 2007. Stopover habitat use by spring migrant landbirds: the roles of habitat structure, leaf development, and food availability. Auk 124: 1063–1074.
- Rosa, S., Palmeirim, J.M. & Moreira, F. 2003. Factors affecting waterbird abundance and species richness in an increasingly urbanized area of the Tagus Estuary in Portugal. Waterbirds 26: 226–232.
- Rowcliffe, J.M., Watkinson, A.R., Sutherland, W.J. & Vickery, J.A. 1995. Cyclic winter grazing patterns in Brent Geese and the regrowth of salt-marsh grass. *Funct. Ecol.* 9: 931–941.
- Rubio, J.C. 1985. Ecología de las marismas del Odiel. PhD Thesis, Universidad de Sevilla.
- Salgueiro, N. & Caçador, I. 2007. Short-term sedimentation in Tagus estuary, Portugal: the influence of salt marsh plants. *Hydrobiologia* 587: 185–193.
- Sánchez, M.I., Green, A.J. & Castellanos, E.M. 2006. Spatial and temporal fluctuations in use by shorebirds and in availability of chironomid prey in the Odiel saltpans, south-west Spain. *Hydrobiologia* 567: 329–340.
- Sekercioglu, C.H. 2006. Increasing awareness of avian ecological function. Trends Ecol. Evol. 21: 464–471.
- Shannon, C.E. & Weaver, W. 1949. A Mathematical Model of Communication. University of Illinois Press, Urbana, IL.
- Simpson, E.H. 1949. Measurement of diversity. Nature 163: 688.
- Smith, C.J. & Piersma, T. 1989. Numbers midwinter distribution, and migration of wader populations using the East Atlantic Flyway. In Boyd, H. & Pirot, J-Y. (eds), *Flyways and Reserve Networks for Water Birds*, 24–63. IWRB Special Publication 9, Slimbridge.
- Thrush, S.F. 1986. Spatial heterogeneity in subtidal gravel generated by the pit-digging activities of. Cancerpagurus. Mar. Ecol. Prog. Ser. 30: 221–227.

- Valiela, I., Cole, M.I., McClelland, J., Hauxwell, J., Cebrian, J. & Joye, S.B. 2000. Role of salt marshes as part of coastal landscapes. In Weinstein, M.P. & Kreeger, D.A. (eds), Concepts and Controversies in Tidal Marsh Ecology, 23–38. Kluwer Academic Publishers, Dordrecht.
- Warren, R.S., Fell, P.E., Rozsa, R., Brawley, A.H., Orsted, A.C., Olson, E.T., Swamy, V. & Niering, W.A. 2002. Salt marsh restoration in Connecticut: 20 years of science and management. *Restor. Ecol.* 10: 497–513.
- Weber, T.P., Houston, A.I. & Ens, B. 1999. Consequences of habitat loss at migratory stopover sites: a theoretical investigation. J. Avian Biol. 30: 416–426.
- Weller, M.W. 1994. Seasonal dynamics of bird assemblages in a Texas estuarine wetland. J. Field Ornithol. 65: 388–401.

Weller, M.W. & Spatcher, C.E. 1965. Role of habitat in the distribution

and abundance of marsh birds. Special Report 43. Iowa State University, Ames.

- Widdows, J., Pope, N.D., Brinsley, M.D., Asmus, H. & Asmus, R.M. 2008. Effects of seagrass beds (*Zostera noltii* and *Z. marina*) on nearbed hydrodynamics and sediment resuspension. *Mar. Ecol. Prog. Ser.* 358: 125–136.
- Whitfield, D.P. 1990. Individual feeding specializations of wintering turnstone Arenaria interpres. J. Anim. Ecol. 59: 193–211.
- Whittaker, R.H. 1975. Communities and Ecosystems, 2nd edn. Macmillan, New York, NY.
- Yalden, D.W. 1992. The influence of recreational disturbance on Common Sandpipers Actitis hypoleucos breeding by an upland reservoir in England. Biol. Conserv. 61: 41–49.
- Zedler, J.B. 1993. Canopy architecture of natural and planted cordgrass marshes – selecting habitat evaluation criteria. Ecol. Appl. 3: 123–138.

(MS received 30 July 2012; revised MS accepted 14 March 2013)